Pulse Sequences: EPG and Simulations

M229 Advanced Topics in MRI Holden H. Wu, Ph.D. 2023.04.13



Class Business

- Office hours
 - Holden: Fri 10-11 am
 - Shu-Fu: Mon 2-4 pm
- Homework 1 due on 4/28 Fri
- Final project
 - Start thinking
 - Discuss over email or during office hours
 - Discussion in class on 4/27 Thu

Outline

- Multi-Pulse Experiments
- Extended Phase Graphs (EPG)

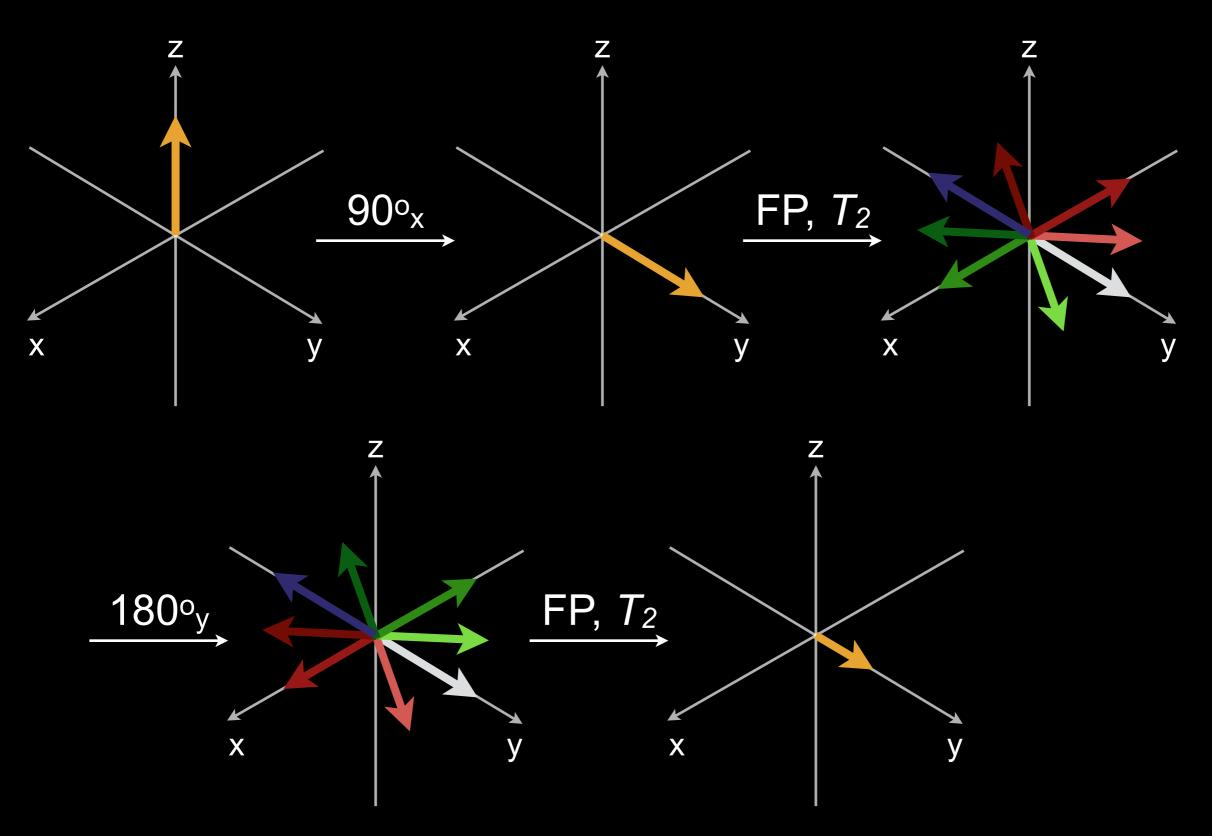
- EPG Simulations
 - Homework 1

Spin Bench

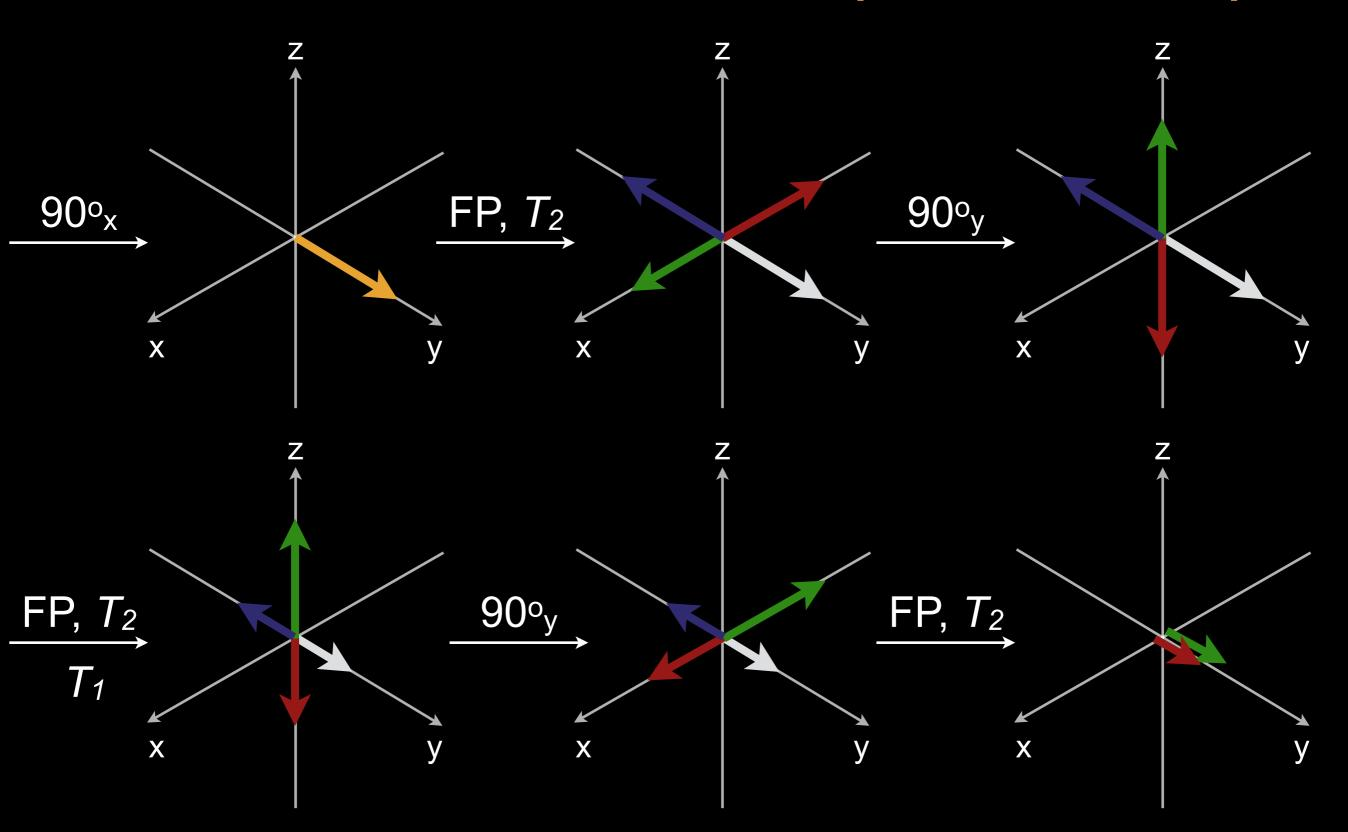
Multi-Pulse Experiments

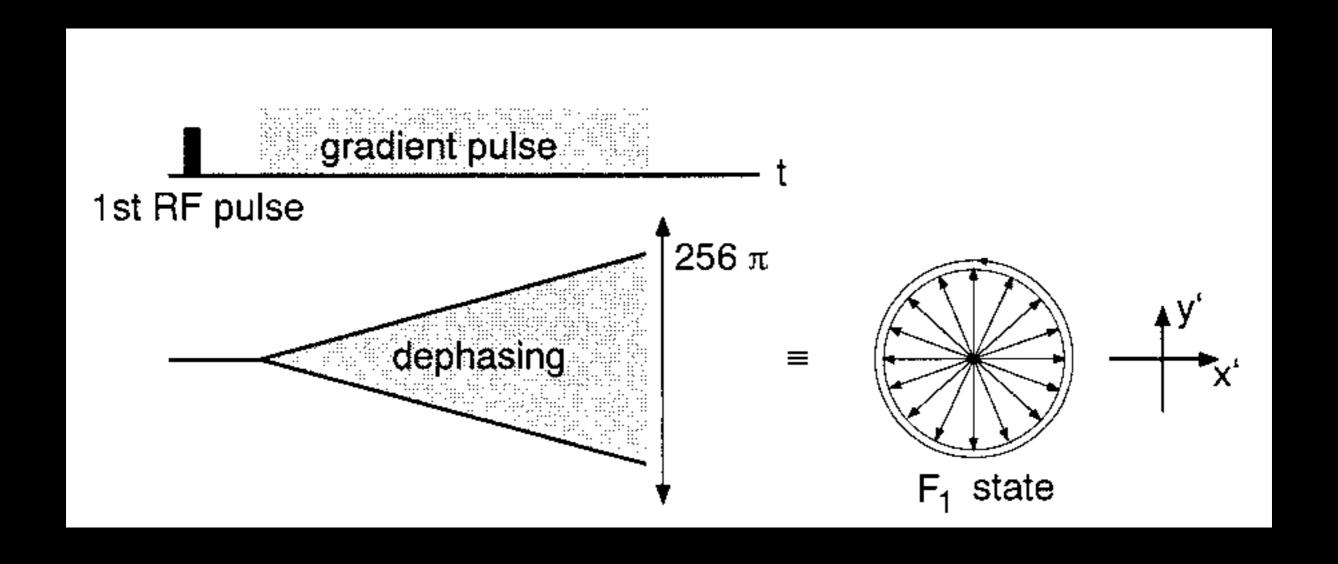
- Multiple RF pulses -> multiple echoes
 - always have echoes (many types)
 - do not need perfect 90°+180° to form SE, etc.
 - generalized view of MR pulse sequences
- Analysis
 - Bloch Equations
 - Extended Phase Graphs (EPG)

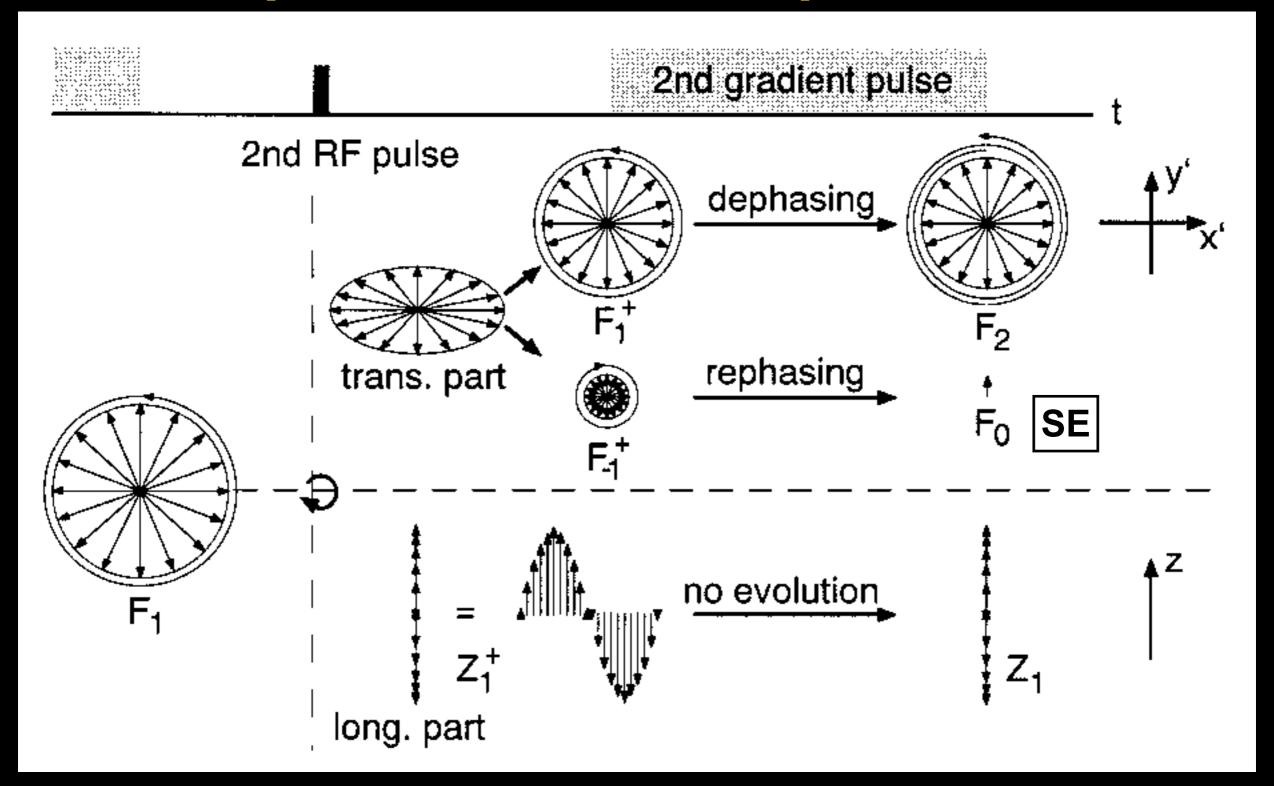
Spin Echo (2 pulses)

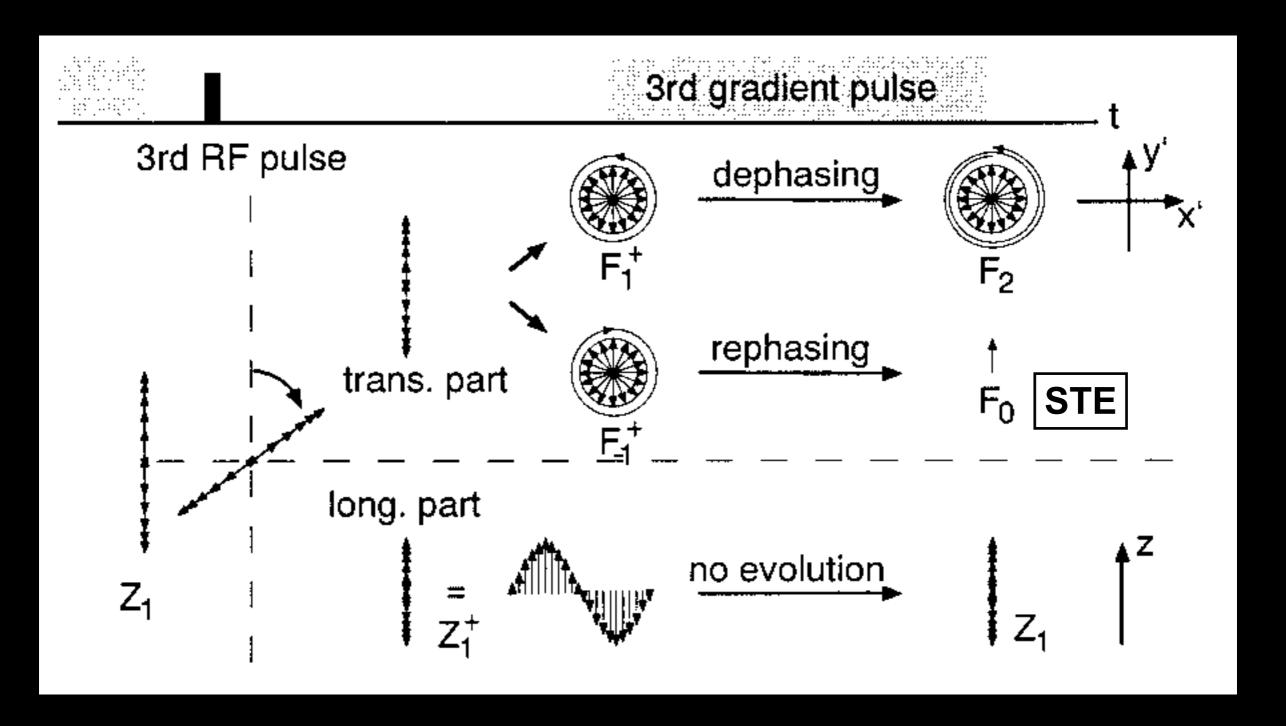


Stimulated Echo (3 pulses)



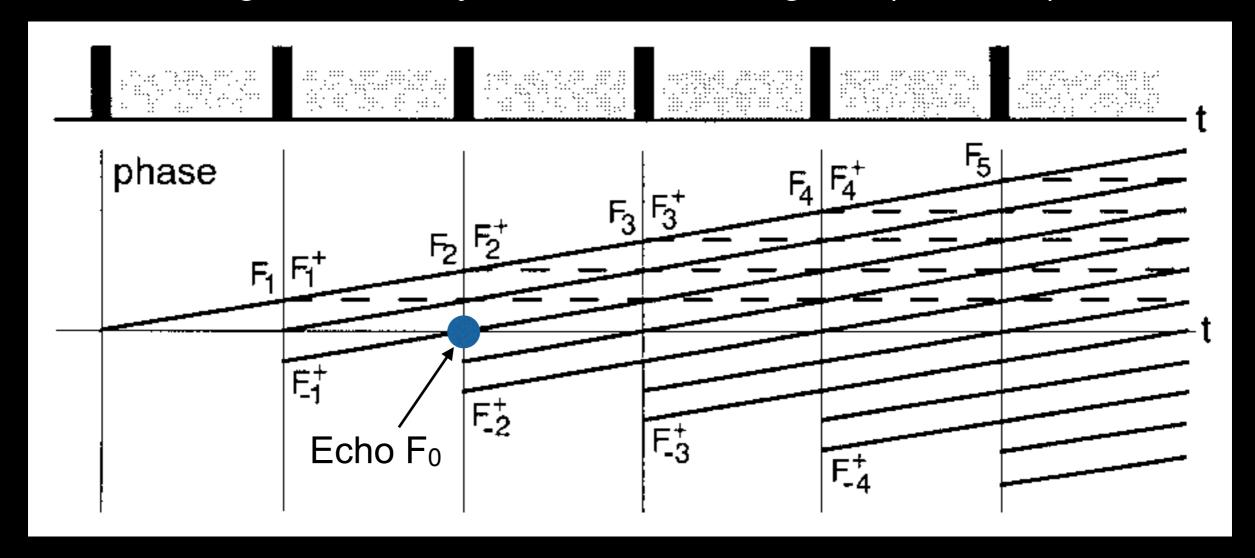






- RF pulses act on an ensemble of spins
 - M_z to M_{xy}
 - M_{xy} to M_z , M_{xy} and M_{xy} *
- Transverse *F* states
 - $F = M_X + iM_y = F_{pos}$; $F^* = M_X iM_y = F_{neg}$
- Longitudinal Z states

Signal Pathways on a Phase Diagram (i.e. EPG)



Z states appear as broken lines; F_0 states are echoes

Extended Phase Graphs

- MR signal is a sum of all dephased spins
- Bloch equation
 - tracks evolution of magnetization for each spin
 - exact, but hard to visualize intuitively

EPG

- considers groups of spins under constant gradients
- decomposes the spin system into several dephased states: F_k and F_{-k} ; Z_k

Extended Phase Graphs

• Based on Fourier space coordinate *k*

$$k_n(t) = \gamma \int_{t'=0}^t G_n(t')dt' = \int_{t'=0}^t g_n(t')dt',$$

Magnetization represented by Fourier transforms

$$F_{+}(\mathbf{k}) = \int_{V} \left\{ M_{x}(\mathbf{r}) + iM_{y}(\mathbf{r}) \right\} \exp(-i\mathbf{k}\mathbf{r}) d^{3}r,$$

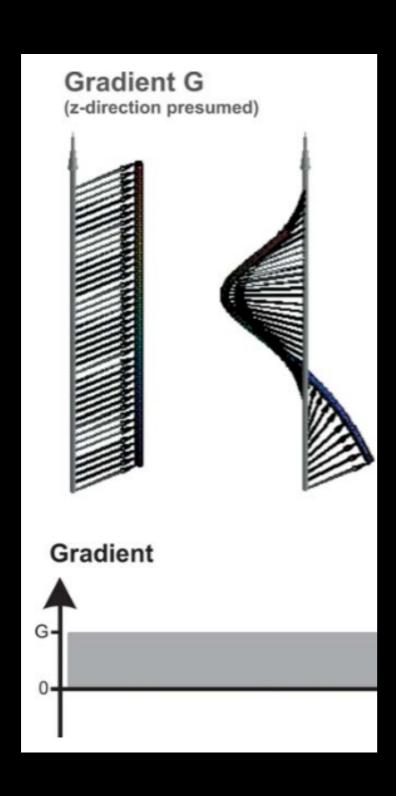
$$F_{-}(\mathbf{k}) = \int_{V} \left\{ M_{x}(\mathbf{r}) - iM_{y}(\mathbf{r}) \right\} \exp(-i\mathbf{k}\mathbf{r}) d^{3}r,$$

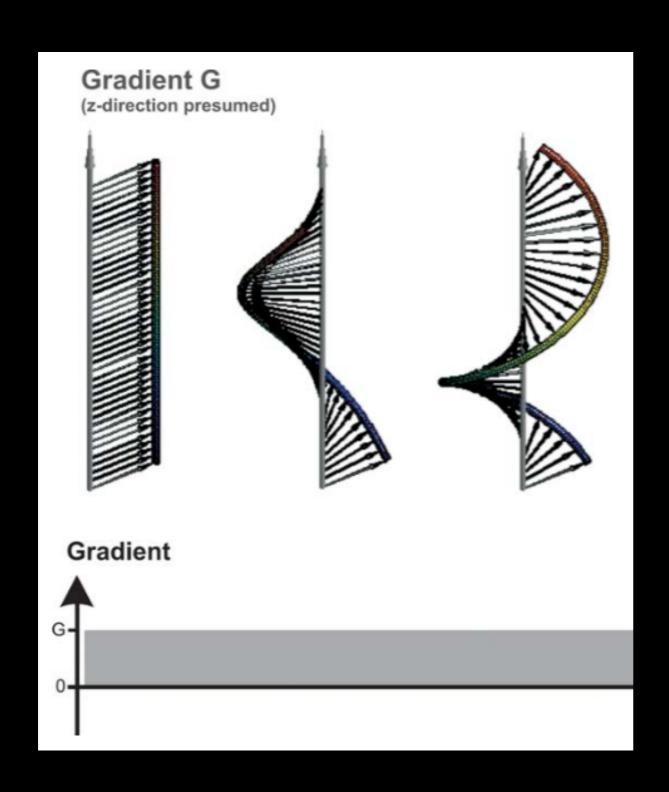
$$Z(\mathbf{k}) = \int_{V} M_{z}(\mathbf{r}) \exp(-i\mathbf{k}\mathbf{r}) d^{3}r,$$

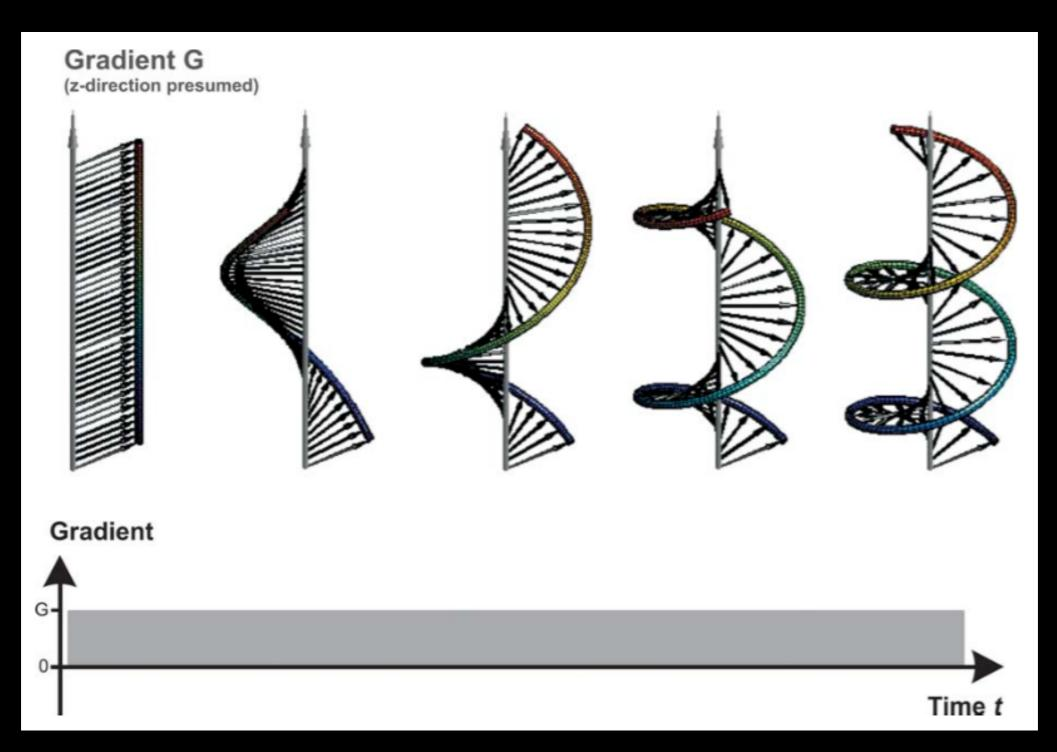
 Complete magnetization is described by vector F of various EPG partitions states with different k

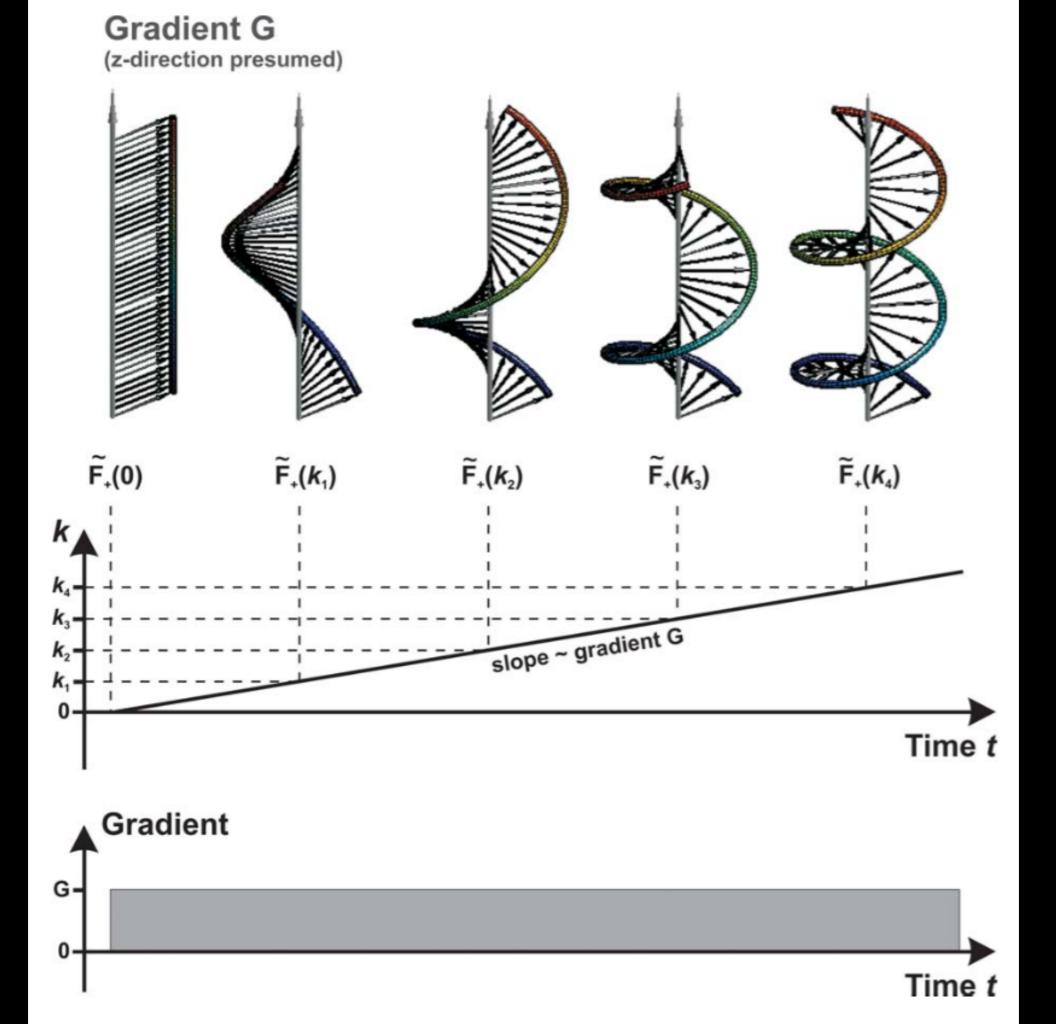
$$\mathbf{F} = (F_0 Z_0 F_1 F_{-1} Z_1 F_2 F_{-2} Z_2 \cdots F_{+k} F_{-k} Z_k)^{\mathrm{T}}.$$

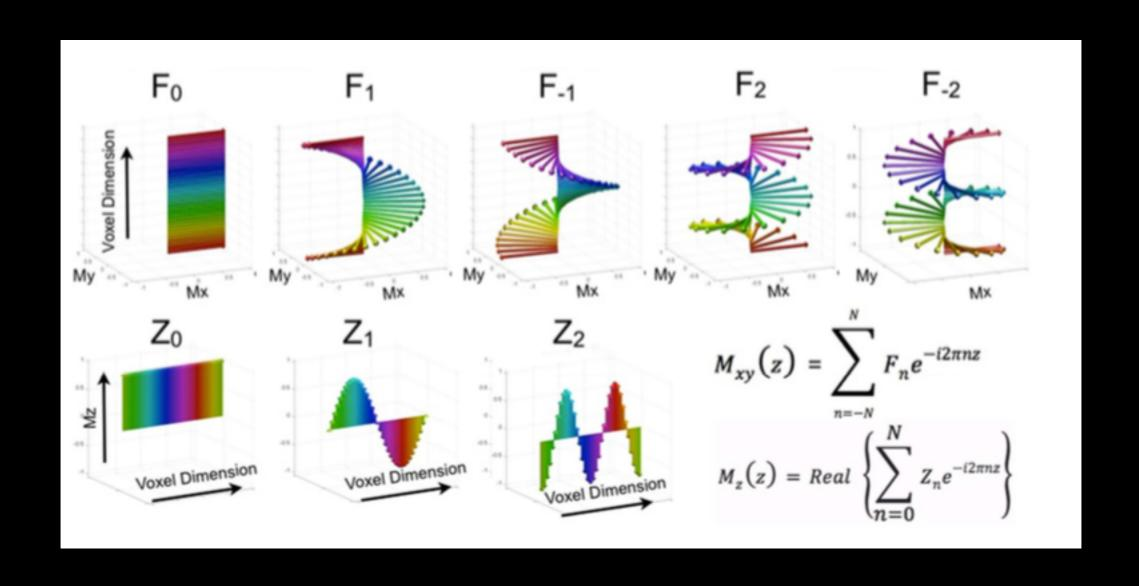






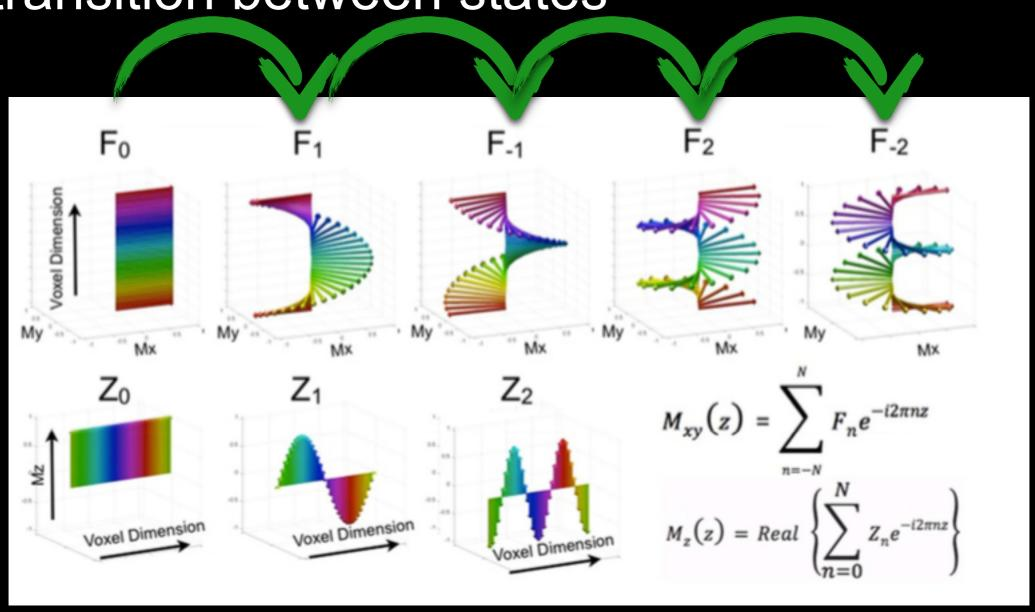






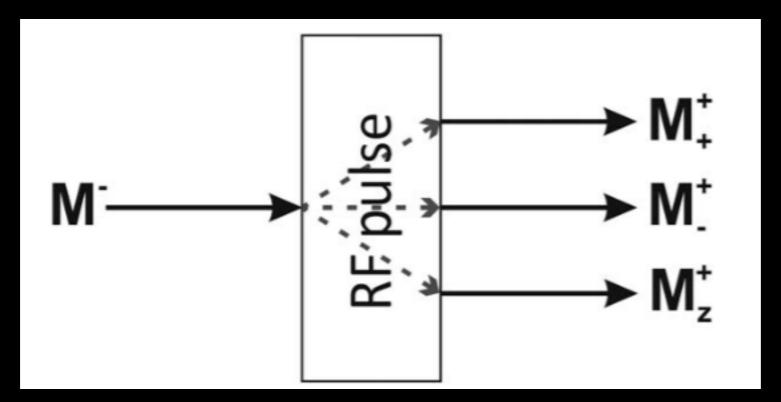
"Discrete" Gradient Dephasing

transition between states



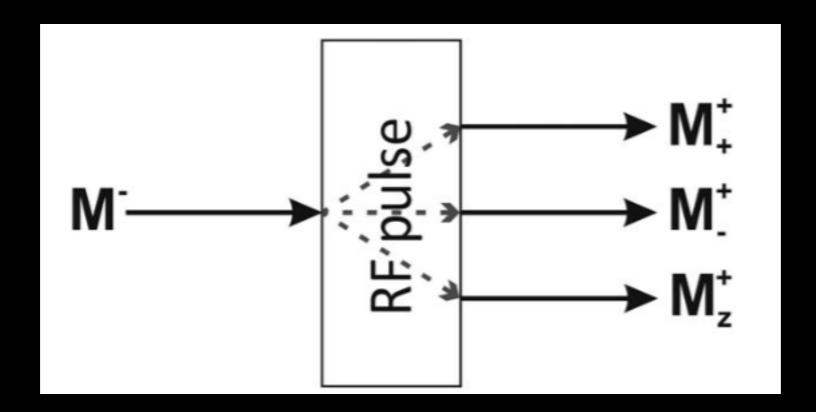
k is the number of twists/cycles across a voxel

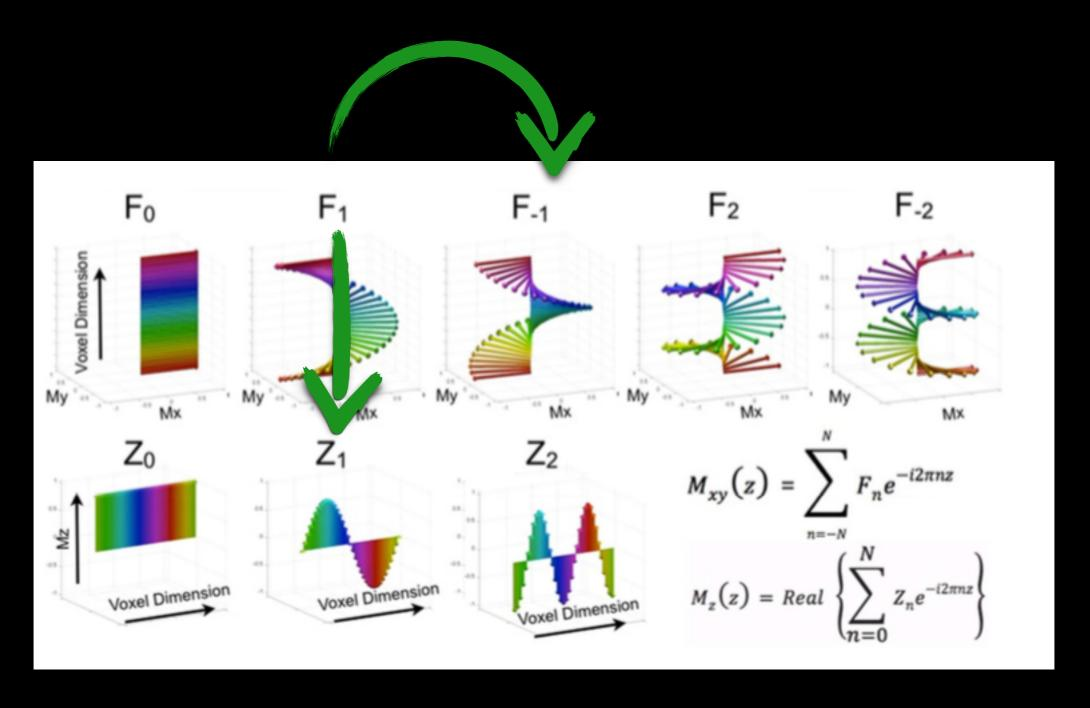
- Woessner Decomposition magnetization after an RF pulse can be regarded as a composition of 3 components:
 - transversal component that is unaffected (0°-pulse)
 - transversal component that is refocused (180°-pulse)
 - a longitudinal component



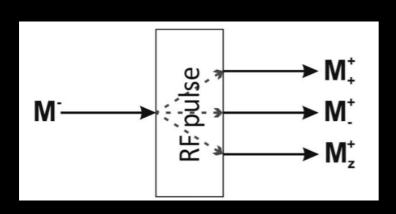
rephasing
dephasing
longitudinal

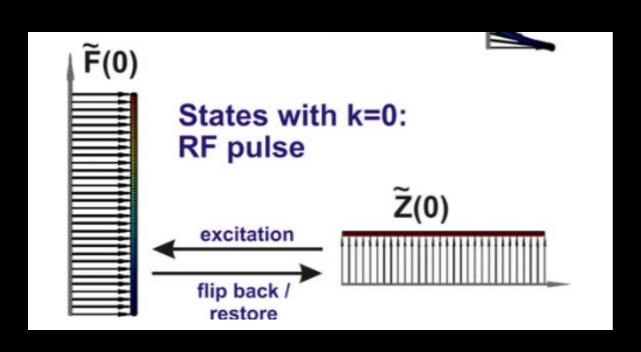
- The RF pulse operator splits any given EPG state with dephasing order *k* into 3 different new states:
 - a transversal state with identical k
 - a transversal state with inverted k
 - a longitudinal state with identical k

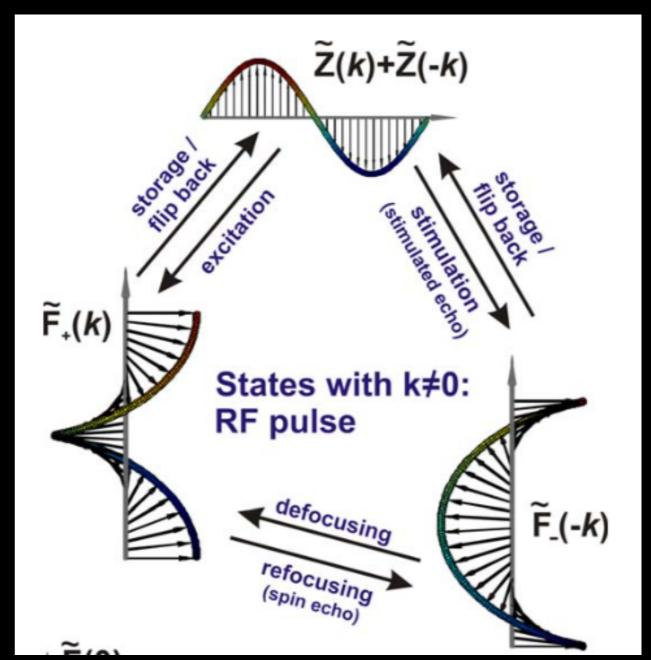




mixes *F* and *Z* states!



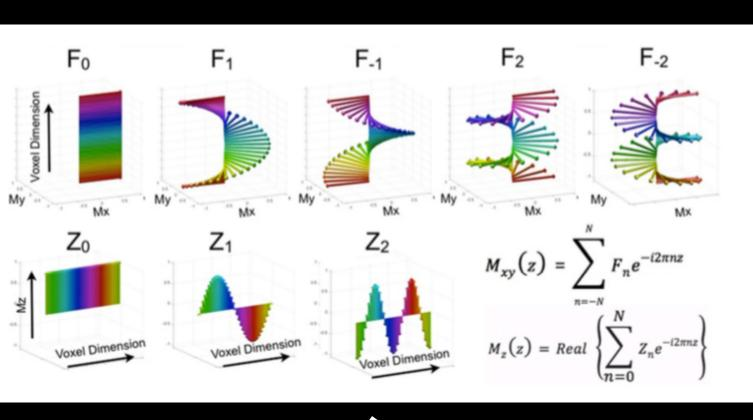


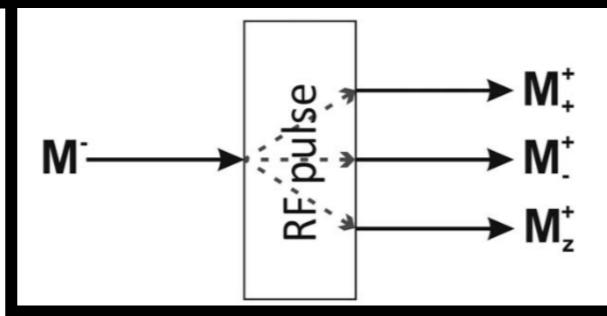


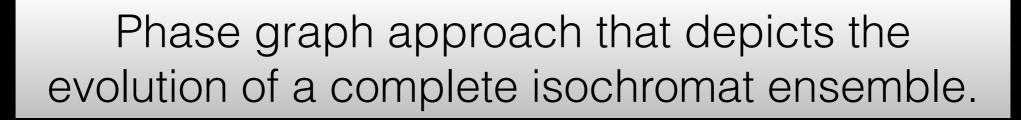
EPG Concept Summary

Fourier based configuration states

RF pulse partitioning



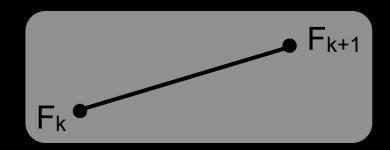




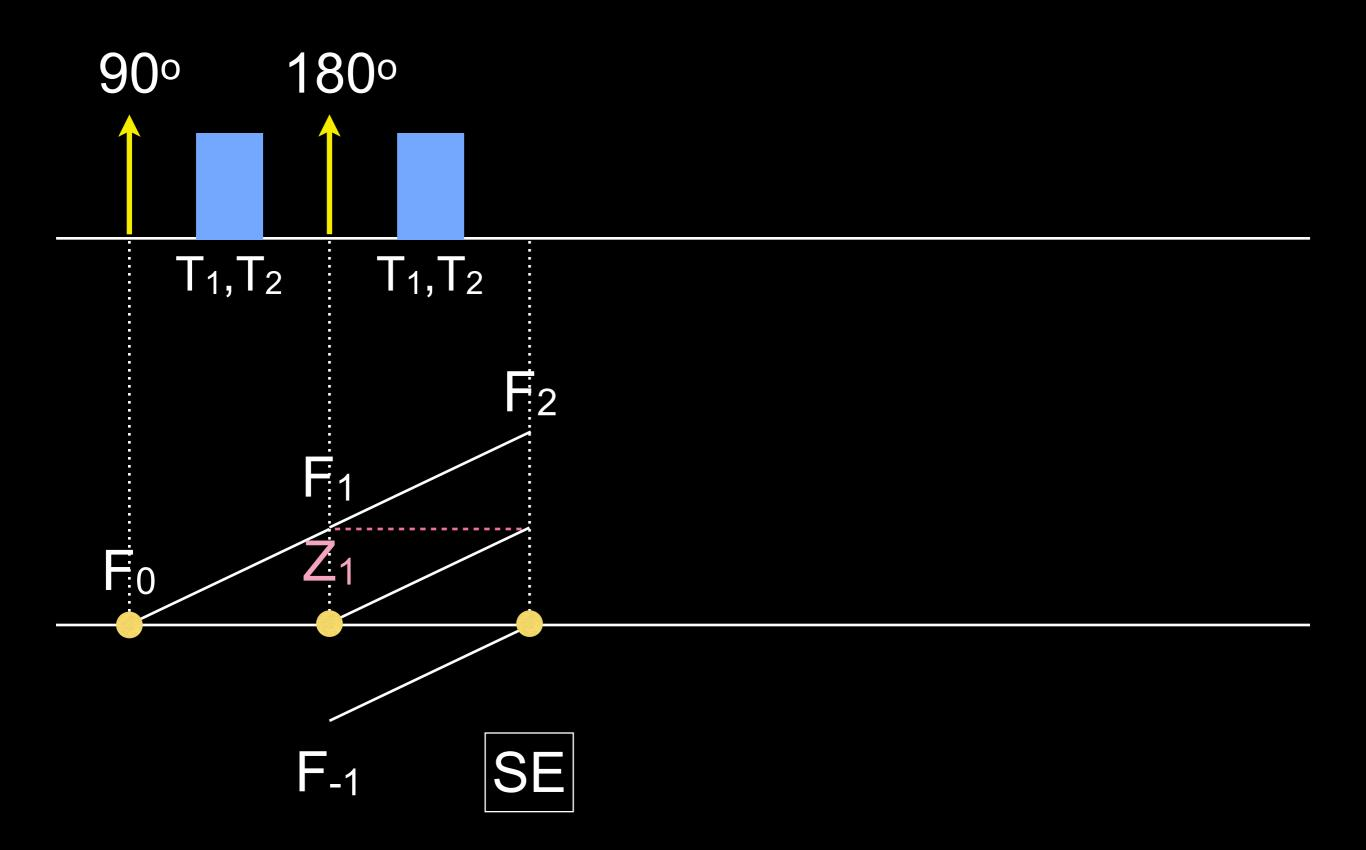
EPG "Calculus"

- RF pulse for state *k*:
 - -Produces signal in longitudinal state *k* and transverse states *k* and -*k*

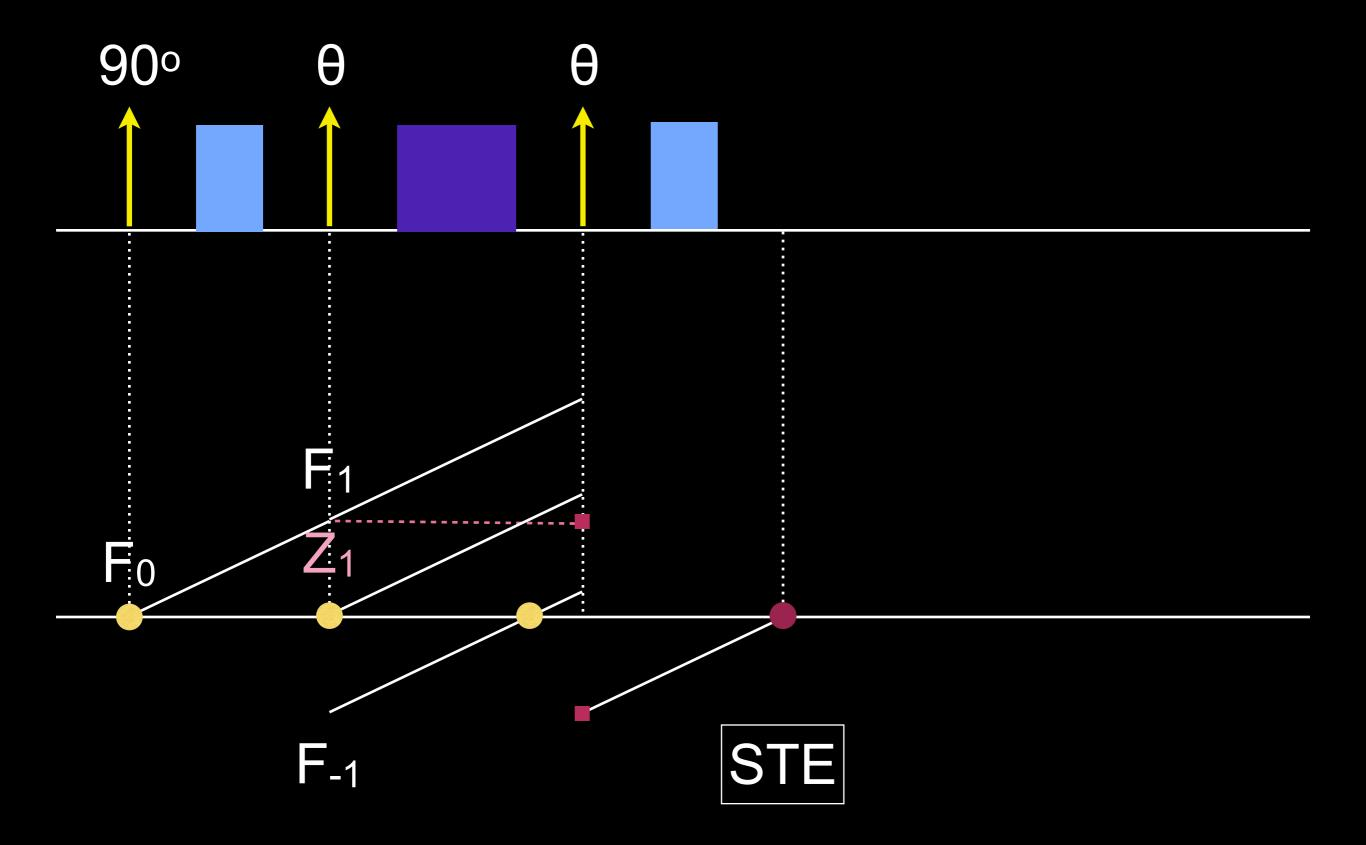
- Gradient dephaser for state *k*:
 - Moves transverse magnetization to k+1
 - Does not affect longitudinal magnetization



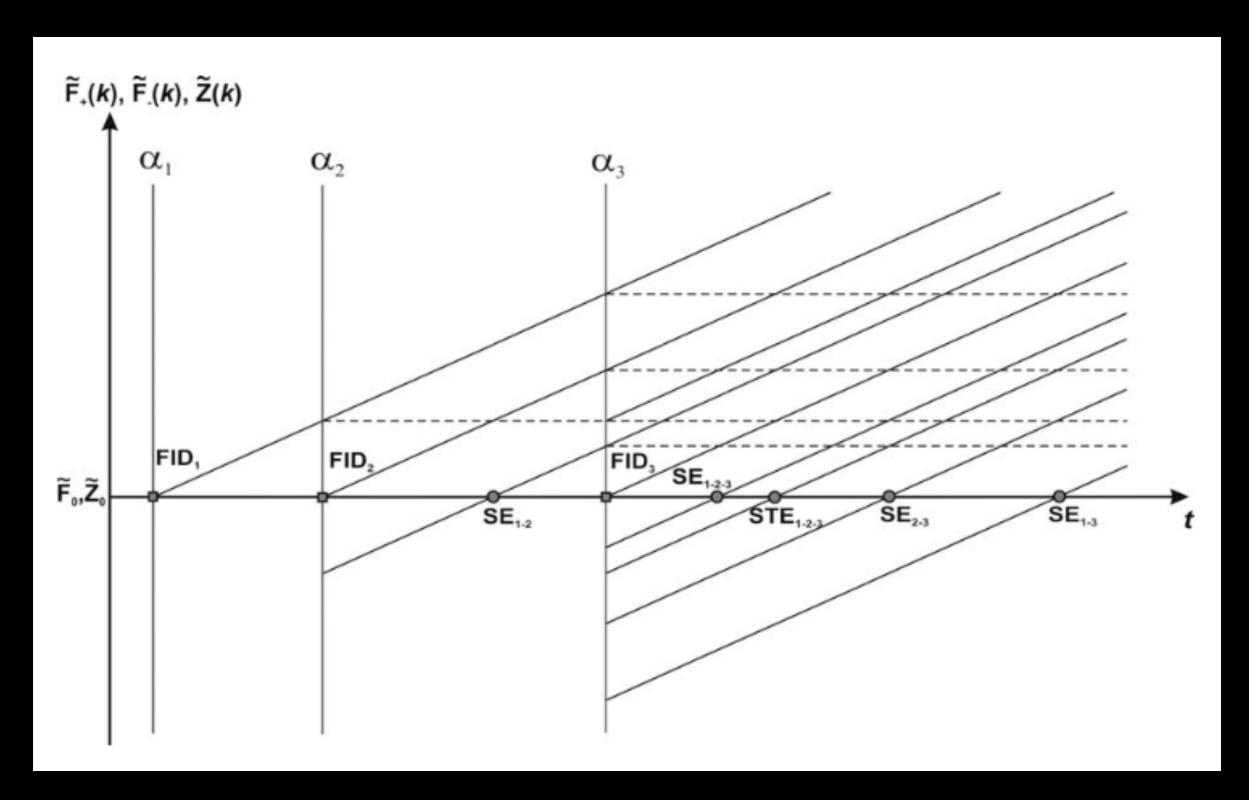
EPG: Spin Echo



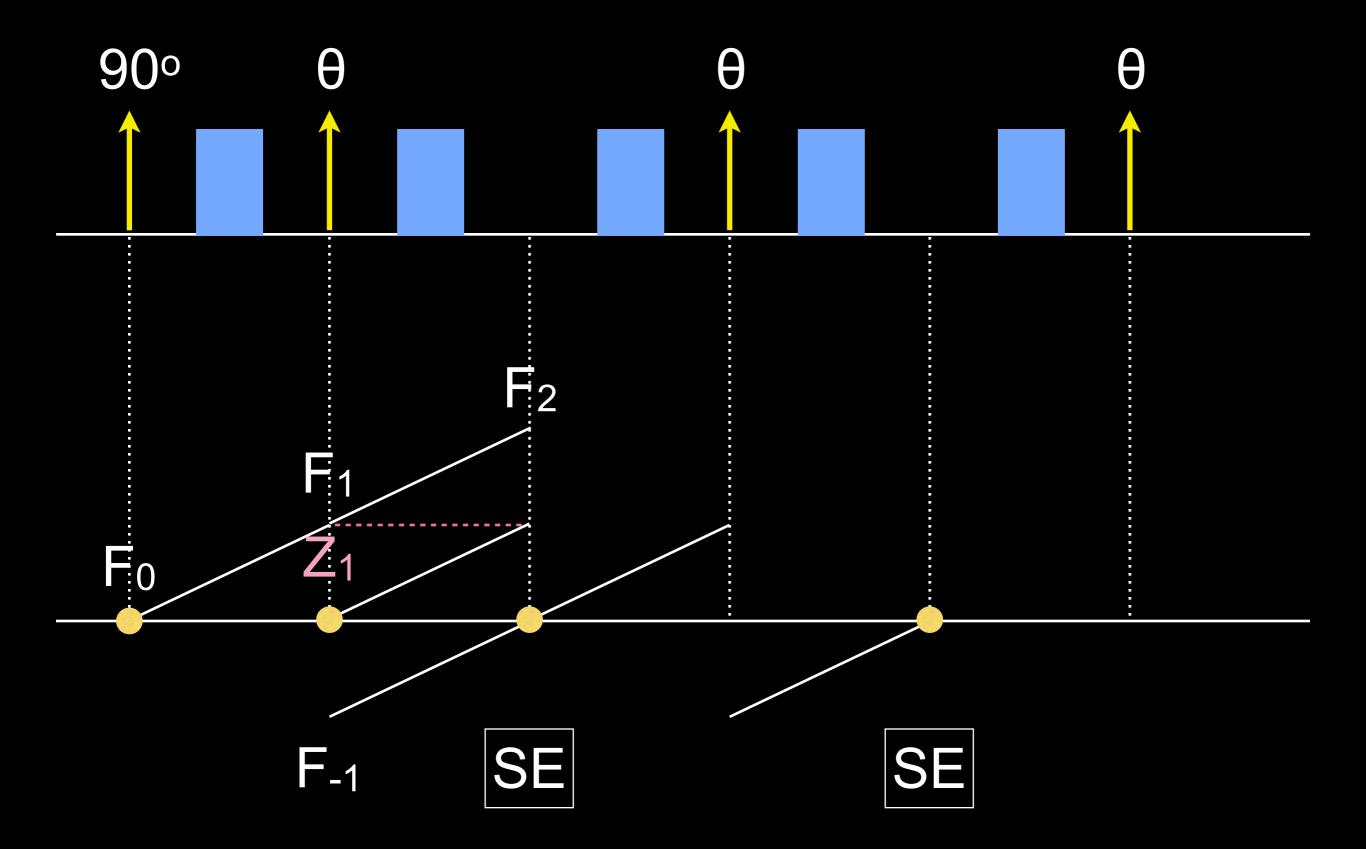
EPG: Stimulated Echo



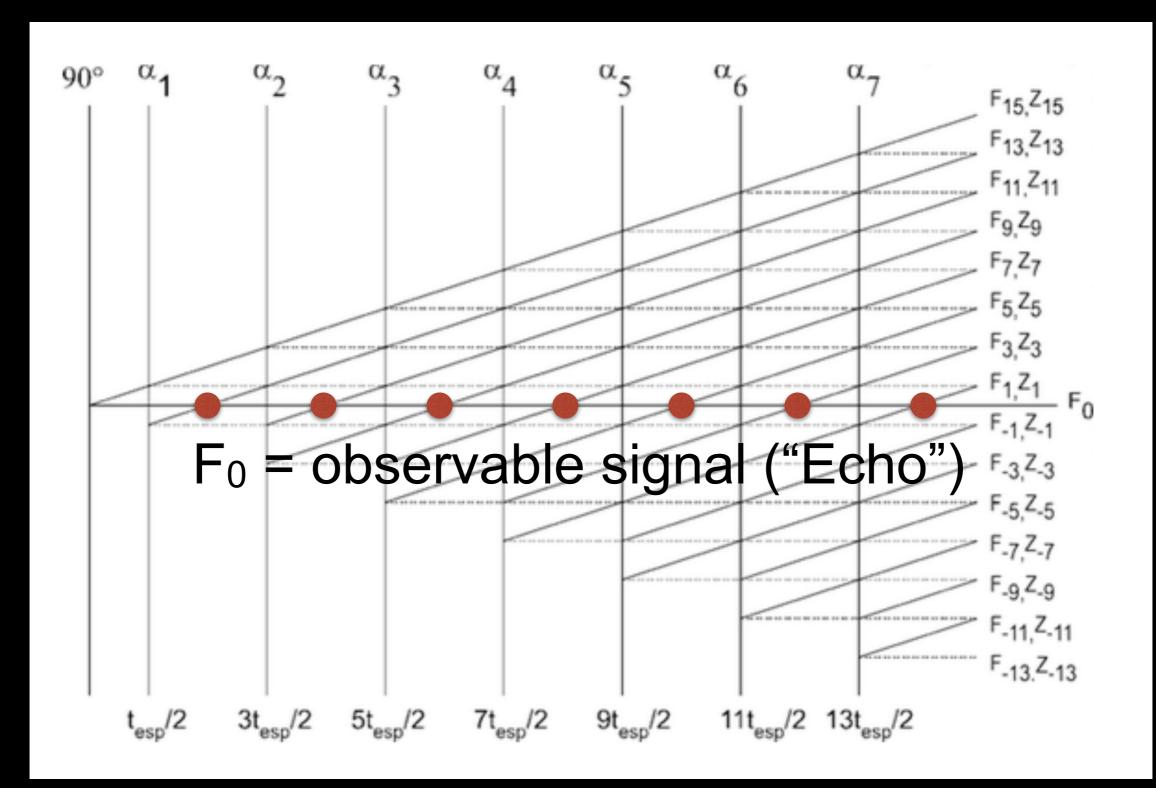
EPG: 3-Pulse Experiment



EPG: Train of Spin Echo



EPG: CPMG



- Phase states
 - Can represent as a matrix:

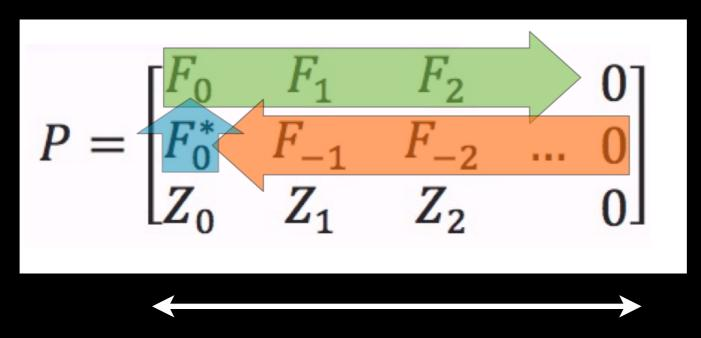
$$P = \begin{bmatrix} F_0 & F_1 & F_2 \\ F_0^* & F_{-1} & F_{-2} & \dots \\ Z_0 & Z_1 & Z_2 \end{bmatrix}$$

- RF pulses
 - invert state (e.g., F₃ to F₋₃) or can transfer
 between F and Z states
 - Simple pre-multiplication P' = RP, where R is

$$\begin{pmatrix} \cos^2 \frac{\alpha}{2} & e^{2i\phi} \sin^2 \frac{\alpha}{2} & -ie^{i\phi} \sin \alpha \\ e^{-2i\phi} \sin^2 \frac{\alpha}{2} & \cos^2 \frac{\alpha}{2} & ie^{-i\phi} \sin \alpha \\ -\frac{i}{2}e^{-i\phi} \sin \alpha & \frac{i}{2}e^{i\phi} \sin \alpha & \cos \alpha \end{pmatrix}$$

for an RF pulse with flip angle α and phase ϕ

- Gradients (in discretized units)
 - Increase number of states by 1
 - Replace all F_k states with F_{k-1} (e.g., F_0 becomes F_1)
 - Replace F_0 using F_0 *
 - Do not change Z states



phase states grow linearly w.r.t. TSE ETL

- Relaxation
 - Transverse: All F states attenuated by $E_2 = \exp(-T/T_2)$
 - Longitudinal: All Z states attenuated by $E_1 = \exp(-T/T_1)$ Z_0 state only has recovery of $M_0(1-E_1)$

EPG: Extensions

- Non-ideal slice profiles
- Variable RF flip angle and phase
- Motion / flow effects
- Diffusion effects
 - Weigel M, et al., JMR 2010; 205: 276-285

- Phase state propagation
 - RF pulse
 - T_1 , T_2 decay
 - free precession
 - gradient pulse

Phase states:

$$P = \begin{bmatrix} F_0 & F_1 & F_2 & \dots \\ F_0 * & F_{-1} & F_{-2} & \dots \\ Z_0 & Z_1 & Z_2 & \dots \end{bmatrix}$$

RF pulse (θ, ϕ) , P+ = RP:

$$R_{\{\theta,\phi\}} = \begin{bmatrix} \cos^2\frac{\theta}{2} & e^{2i\phi}\sin^2\frac{\theta}{2} & -ie^{i\phi}\sin\theta \\ e^{-2i\phi}\sin^2\frac{\theta}{2} & \cos^2\frac{\theta}{2} & ie^{-i\phi}\sin\theta \\ -\frac{i}{2}e^{-i\phi}\sin\theta & \frac{i}{2}e^{i\phi}\sin\theta & \cos\theta \end{bmatrix}$$

Gradients:

$$P = \begin{bmatrix} F_0 & F_1 & F_2 & \dots \\ F_{0*} & F_{-1} & F_{-2} & \dots \\ Z_0 & Z_1 & Z_2 & \dots \end{bmatrix}$$

Relaxation:

$$F_k \rightarrow E_2 F_k$$

$$Z_k \rightarrow E_1 Z_k \qquad (k>0)$$

$$Z_0 \rightarrow E_1 Z_0 + M_0(1 - E_1)$$

- Transient state; steady state
- Different seq/tissue params

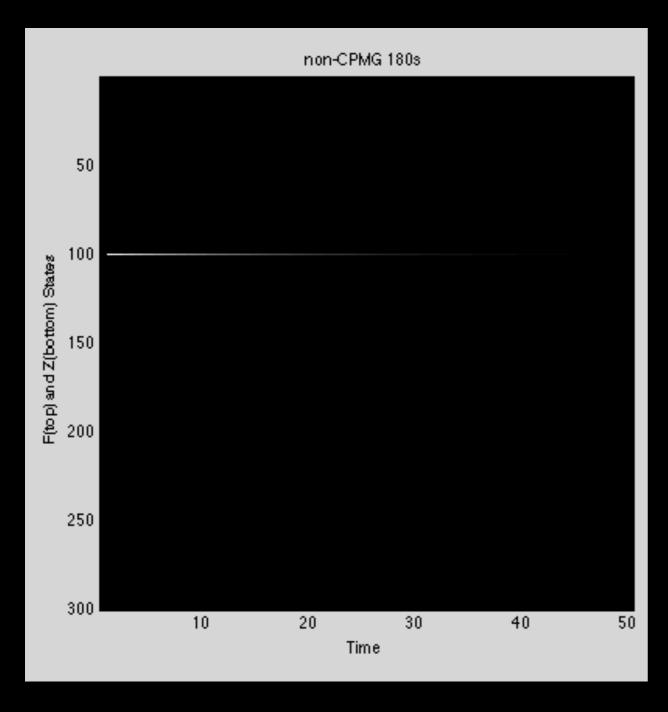
- Brian's MATLAB EPG sim code
 - will be emailed to class mailing list

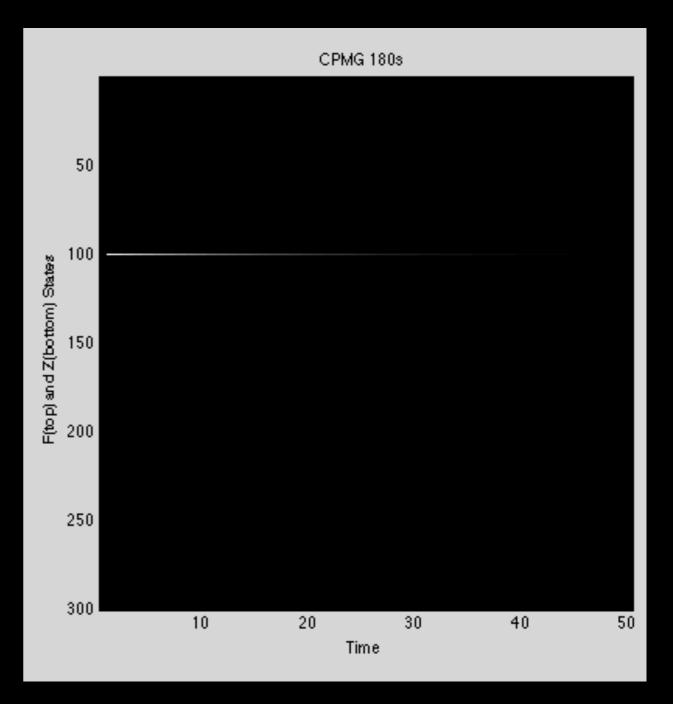
- Example: Turbo Spin Echo
 - epg_rf.m
 - epg_grelax.m, epg_grad.m, epg_mgrad.m
 - epg_cpmg_hhw.m
 - EPGSim CPMG hhw.m
 - can look at different refocusing RF trains

- non-CPMG 180s: 90x-180x-180x-...
- CPMG 180s: 90x-180y-180y-...
- non-CPMG 120s: 90x-120x-120x-...
- CPMG 120s: 90x-120y-120y-...
- CPMG 120s +prep: 90x-150y-120y-...

non-CPMG 180s

CPMG 180s

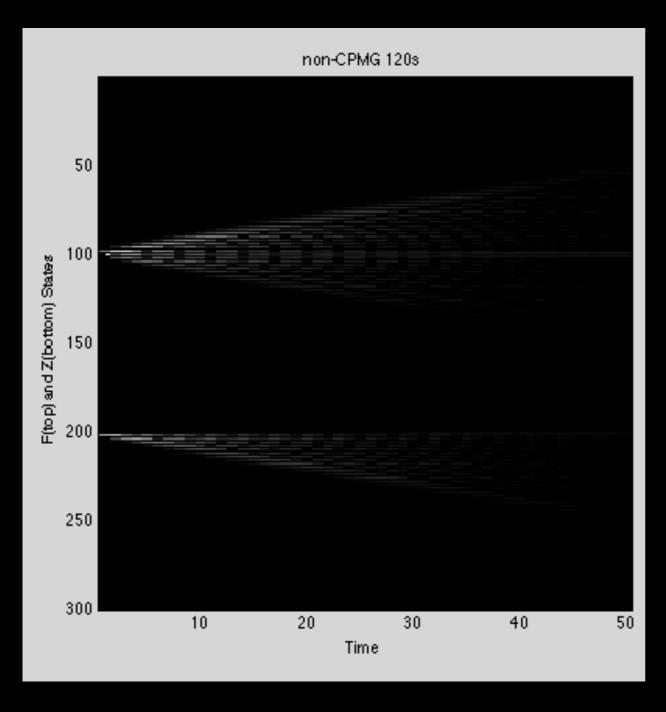


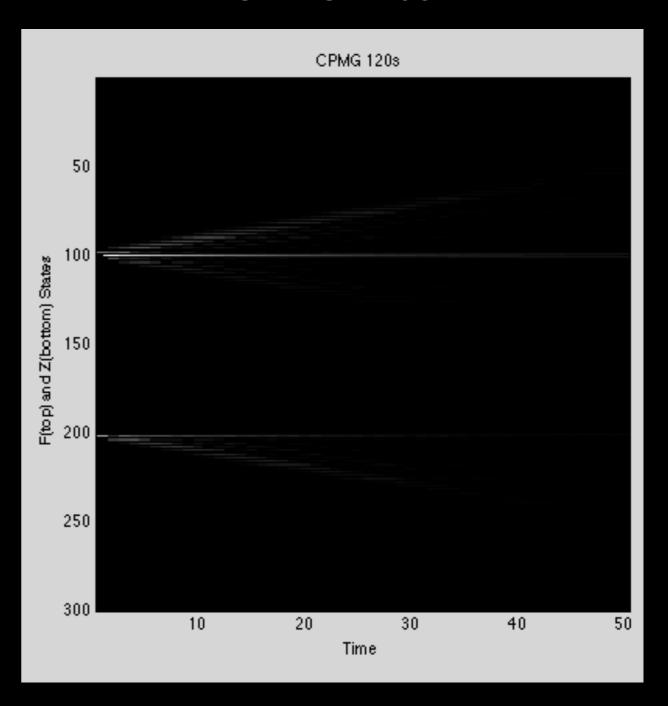


 T_1 = 1000 ms, T_2 = 100 ms, ETL = 50, ESP = 10 ms

non-CPMG 120s

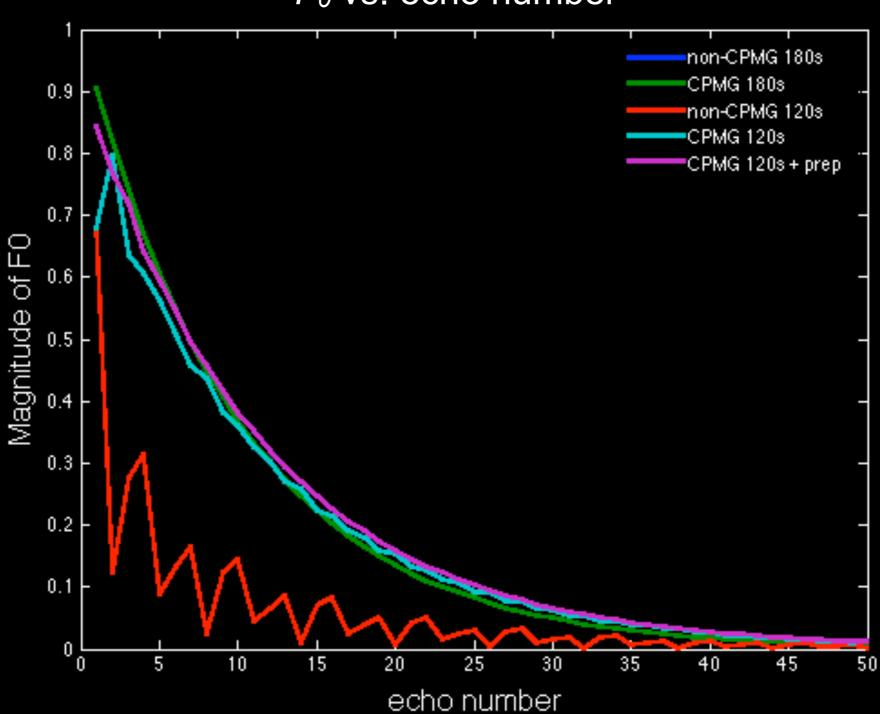
CPMG 120s





 T_1 = 1000 ms, T_2 = 100 ms, ETL = 50, ESP = 10 ms






 T_1 = 1000 ms, T_2 = 100 ms, ETL = 50, ESP = 10 ms

- Homework 1, part 2A
 - Gradient-spoiled GRE (SSFP-FID)

- Homework 1, part 2B
 - RF-spoiled GRE




Homework 1

- Pulse Sequence Simulations
 - 1. Bloch: Steady state comparison,
 bSSFP transient state and catalyzation
 - 2. EPG: SSFP-FID, RF-spoiled GRE
- Due 5 pm, Fri, 4/28 by email
 - PDF and MATLAB code

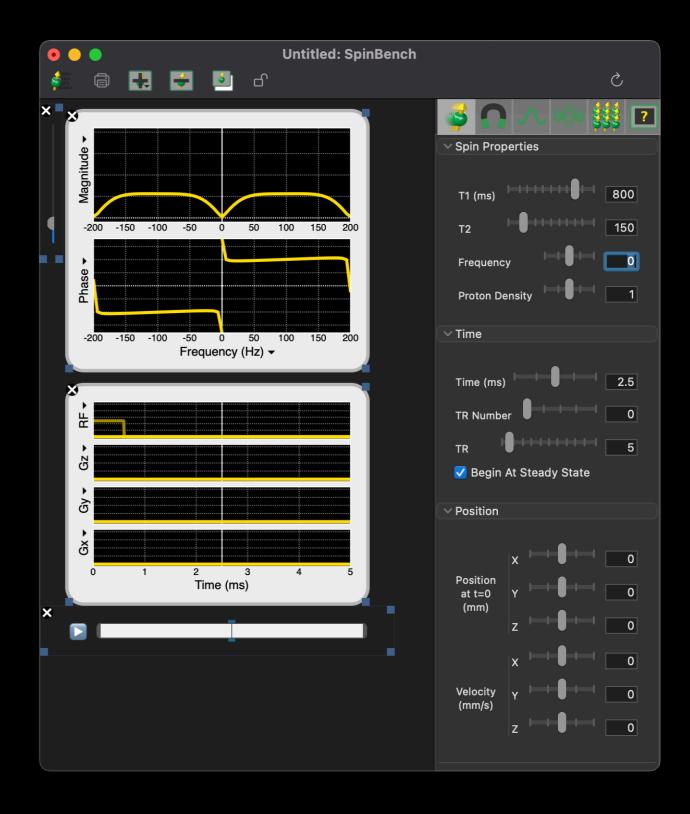
Summary

- Multiple RF pulses -> multiple echoes
- EPG analysis
 - consider groups of spins
 - explicit treatment of pathways and echoes
 - flexible and powerful
 - you can do it!

Spin Bench



https://vista.ai/products/researchspinbench/



Thanks!

- Web resources
 - ISMRM 2010 Edu: Miller, Weigel
 - ISMRM 2011 Edu: Miller, Weigel
- Further reading
 - Bernstein et al., Handbook of MRI Sequences
 - Haacke et al., Magnetic Resonance Imaging
 - Scheffler, Concepts in MR 1999; 11:291-304
 - Hennig, JMR 1988; 78:397-407
 - Weigel, JMRI 2015; 41:266-295

Thanks!

- Acknowledgments
 - Brian Hargreaves's EPG slides and code
 - Kyung Sung's EPG slides
 - Isabel Dregely's EPG slides

Holden H. Wu, Ph.D.

HoldenWu@mednet.ucla.edu

http://mrrl.ucla.edu/wulab