## Introduction

#### M219 - Principles and Applications of MRI Kyung Sung, Ph.D. 1/9/2023



Department of Radiological Sciences David Geffen School of Medicine at UCLA

## Introduction

- Your instructor
  - Kyung Sung
- Your TA
  - TBD
- Guest lecturers
  - Drs. Albert Thomas and Holden Wu
  - Dr. Zhaoyang Fan (USC)
- You

# **Course Overview**


- https://mrrl.ucla.edu/pages/m219
- Assignments
  - 3 homework assignments (20 points each)
  - 1 final exam (30 points)
  - Class participation (10 points)
- Bring questions to class!
  - Slides will be available prior to lecture
- MATLAB
  - Required for homework

#### **Primary Books**

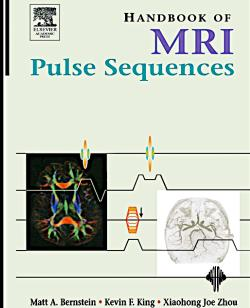
Principles of Magnetic Resonance Imaging https://ee.stanford.edu/~dwight/ lulu.com - hardcover | paperback

Dwight G. Nishimura

#### **Supplementary Books**



Series in Biomedical Engineering



# Prerequisites


- Vectors and Vector Operations
  - dot product
  - cross product
- Basic Matrix Algebra
  - Determinant
  - Inverse
  - Transpose
  - Matrix Multiplication
  - Eigenvectors

# A Brief History of MRI

#### **Detection of the Signal**

#### 1944 Nobel Prize in Physics

"for his resonance method for recording the magnetic properties of atomic nuclei"





Discovery of NMR


Isidor Isaac Rabi b. 22 Jul 1898 d. 11 Jan 1988






### **1952 Nobel Prize in Physics**

"for their development of new methods for nuclear magnetic precision measurements and discoveries in connection therewith"



Felix Bloch b. 23 Oct 1905 d. 10 Sep 1983



Edward Purcell b. 30 Sep 1912 d. 07 Mar 1997





### 1972 Nobel Prize in Physics


"for their jointly developed theory of superconductivity, usually called the BCS-theory"



John Bardeen d. 30 Jan 1991 d. –



Leon N. Cooper b. 23 May 1908 b. 28 Feb 1930



Robert Schrieffer b. 31 May 1931 d. –





#### Improved NMR Detection

#### 1991 Nobel Prize in Chemistry

"for his contributions to the development of the methodology of high resolution nuclear magnetic resonance (NMR) spectroscopy"



Richard Ernst b. 14 Aug 1933 d. -





## Magnetic Resonance Spectroscopy

#### 2002 Nobel Prize in Chemistry

"for his development of nuclear magnetic resonance spectroscopy for determining the three-dimensional structure of biological macromolecules in solution."



Kurt Wüthrich b. 1938.10.04 d. -





## Magnetic Resonance Imaging

#### 2003 Nobel Prize in Medicine

"for their discoveries concerning magnetic resonance imaging"



Paul C. Lauterbur b. 1929.05.06 d. 2007.03.27



Peter Mansfield
b. 1993.10.09
d. 2017.02.08



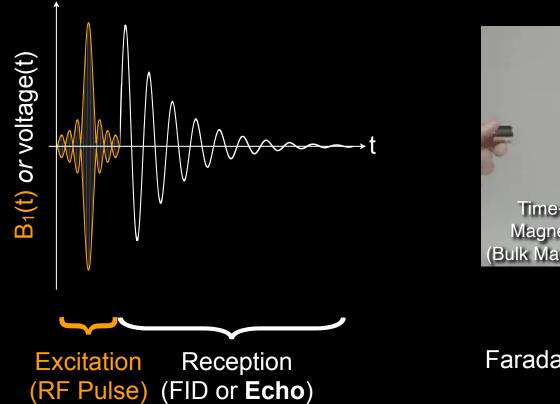



## What is MRI?

- Magnetic
  - We need a big magnet
- Resonance
  - Excitation energy has to be on-resonance
- Imaging
  - We can make pretty pictures

#### What is MRI?

MRI follows a classic excitation-reception paradigm.





Faraday's Law of Induction

MRI encodes spatial information and image contrast in the echo.

### **Requirements for MRI**

- NMR Active Nuclei
  - e.g. <sup>1</sup>H in H<sub>2</sub>0
- Magnetic Field (B<sub>0</sub>): Polarizer
- RF System (B<sub>1</sub>): Exciter
- Coil: Receiver
- Gradients (G<sub>X</sub>, G<sub>Y</sub>, G<sub>Z</sub>): Spatial Encoding

#### **MRI Hardware**

Cryostat Z-grad

Body Tx/Rx Coil (B<sub>1</sub>) Main Coil (B<sub>0</sub>)

Y-grad

X-grad

Image Adapted From: http://www.ee.duke.edu/~jshorey

**Questions?** 

- Related courses of interest
  - M229 Advanced Topics in MRI (<u>https://mrrl.ucla.edu/pages/m229</u>)
  - PBM 222 MR Spectroscopy
  - PBM 225 MR Contrast Mechanisms

Kyung Sung, Ph.D. <u>KSung@mednet.ucla.edu</u> http://mrrl.ucla.edu/sunglab